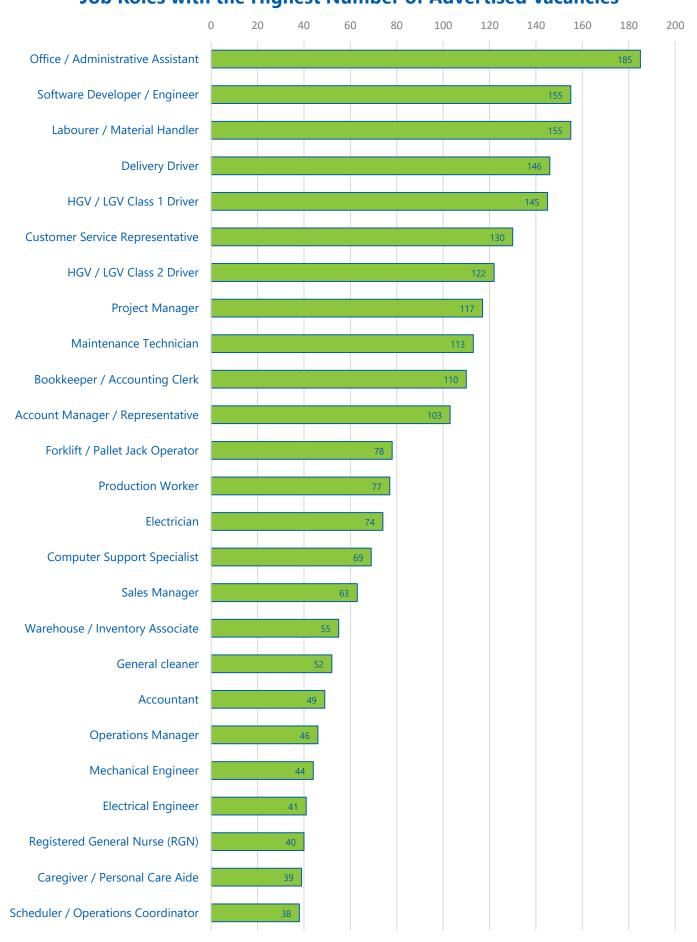
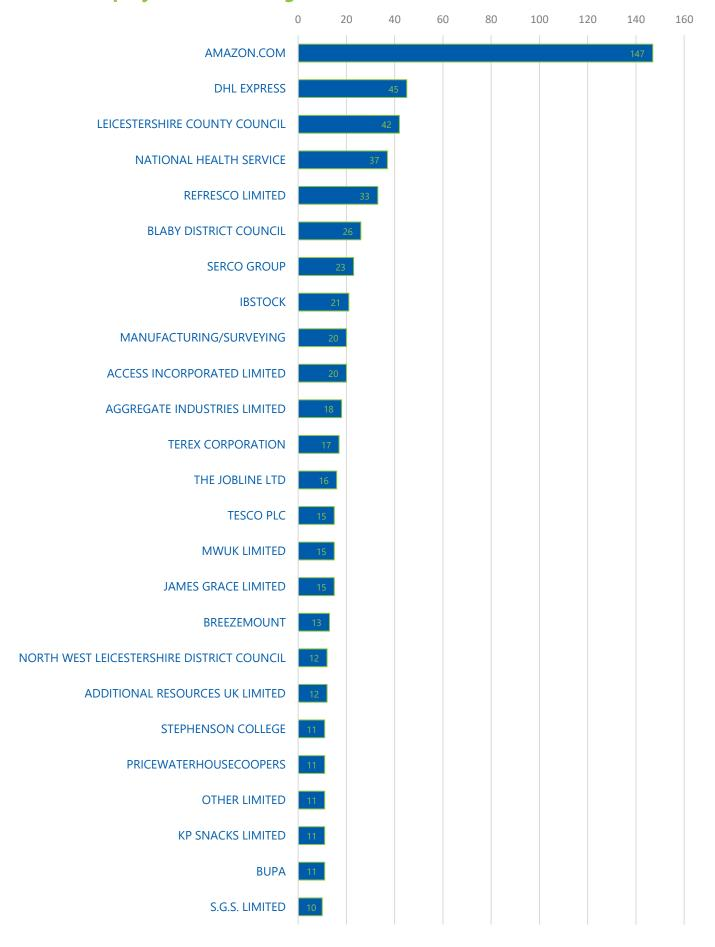
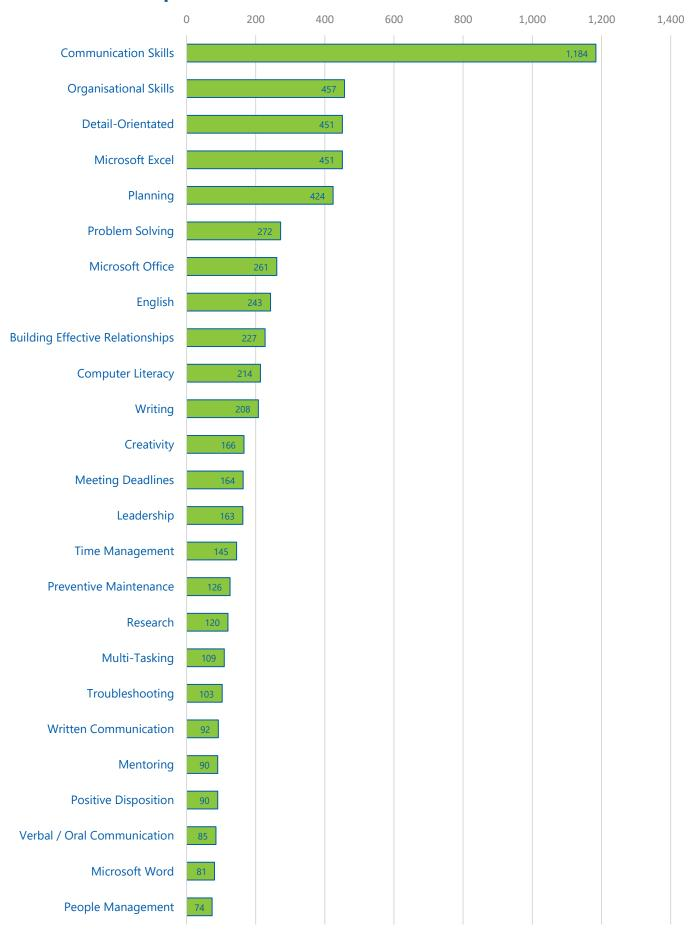
North West Leicestershire Job Vacancy and Skills Data, Mar. 1st 2019 to Sep. 30th 2019 Job Roles with the Highest Number of Advertised Vacancies



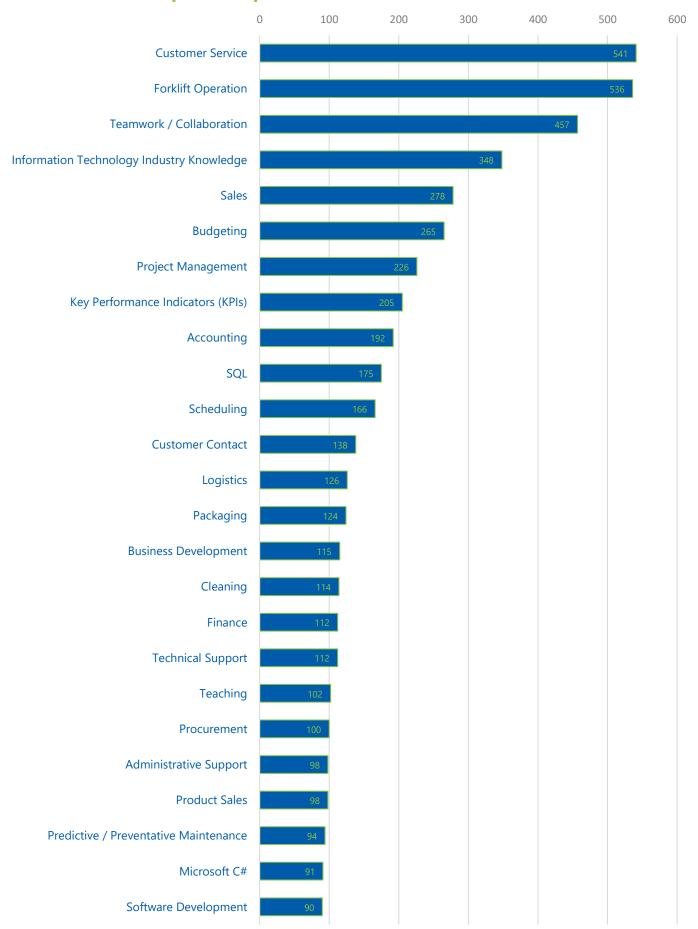
Employers with the Highest Number of Advertised Vacancies



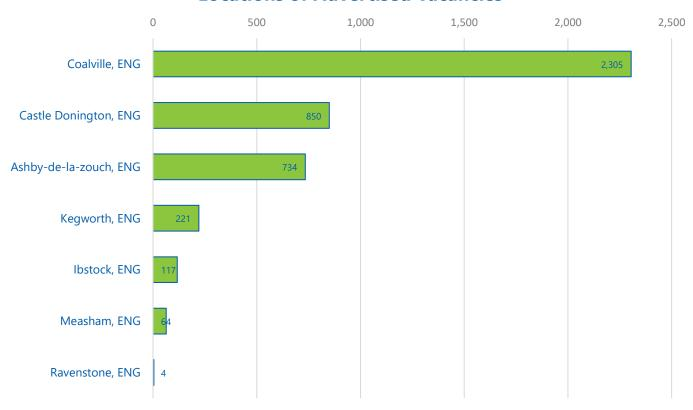
Most Requested Transferable Skills in Advertised Vacancies



Most Requested Specialised Skills in Advertised Vacancies

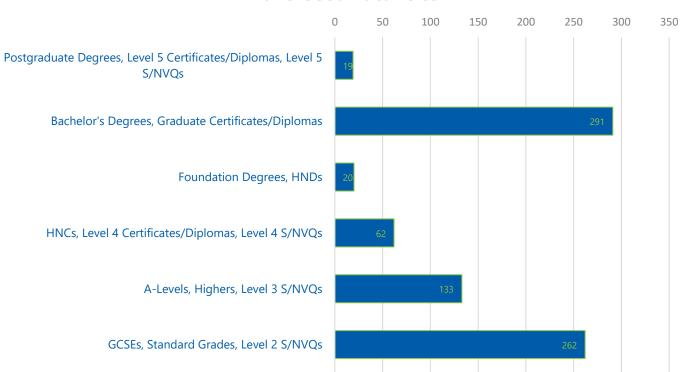


Locations of Advertised Vacancies

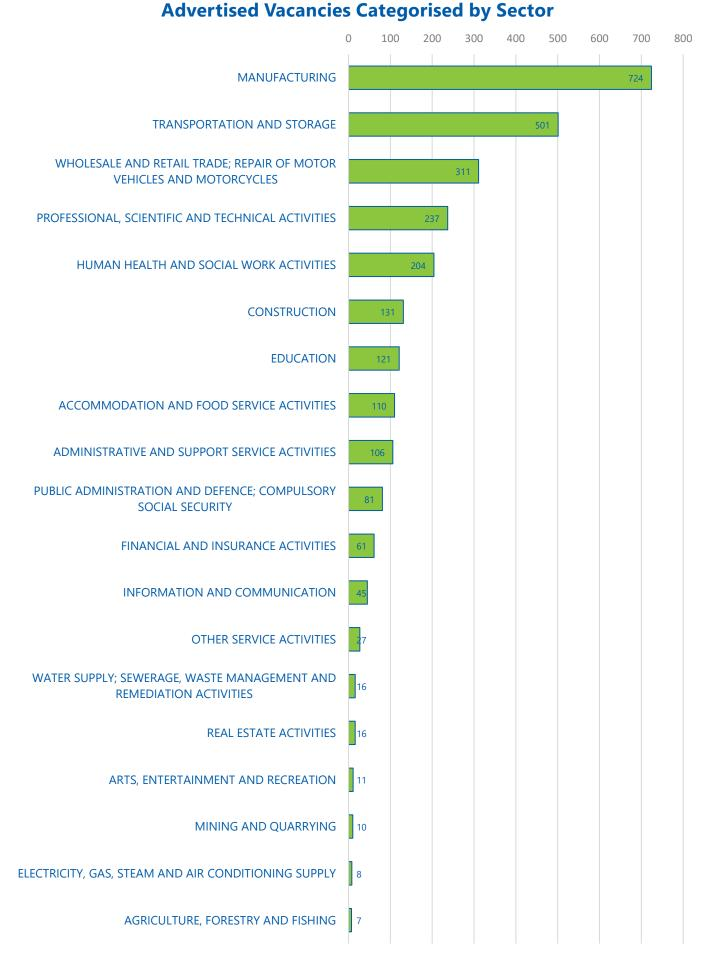


Source: Copyright © 2019 Burning Glass Technologies: Labour Insight

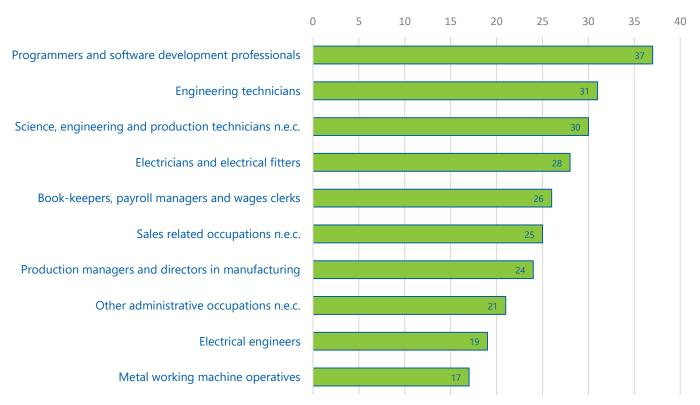
Education Levels Requested by Employers within all Advertised Vacancies



Note: 84% of records have been excluded because they do not include a qualification level. As a result, the chart above may not be representative of the full sample.



Job Roles in Manufacturing with the Highest Number of Advertised Vacancies

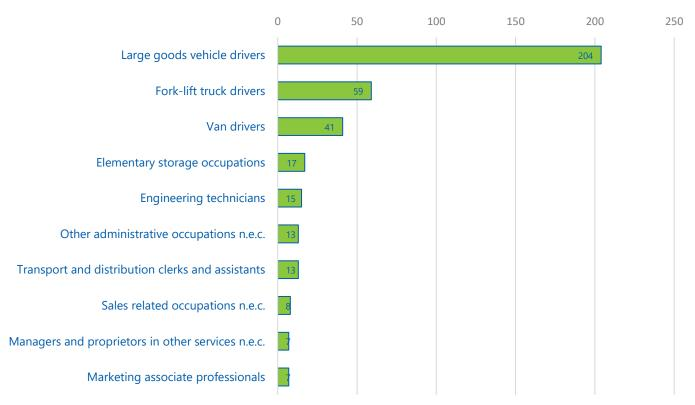


Source: Copyright © 2019 Burning Glass Technologies: Labour Insight

Occupation Title	Risk of Automation	Mean Advertised Salary	Mean Salary (UK- wide)
Programmers and software development professionals	Low Risk	£30,607	£43,834
Engineering technicians	Low Risk	£36,460	£35,295
Science, engineering and production technicians n.e.c.	Medium Risk	£21,465	£27,478
Electricians and electrical fitters	Low Risk	£39,498	£31,166
Book-keepers, payroll managers and wages clerks	High Risk	£23,135	£21,640
Sales related occupations n.e.c.	Medium Risk	£30,294	£20,301
Production managers and directors in manufacturing	Low Risk	£36,093	£55,643
Other administrative occupations n.e.c.	High Risk	£22,127	£17,453
Electrical engineers	Low Risk	£46,334	£47,826
Metal working machine operatives	Medium Risk	£26,230	£22,957

The salary report uses data from real-time job postings. Salary figures are pro rata to reflect full-time, annual wage status.

Job Roles in Transportation and Storage with the Highest Number of Advertised Vacancies

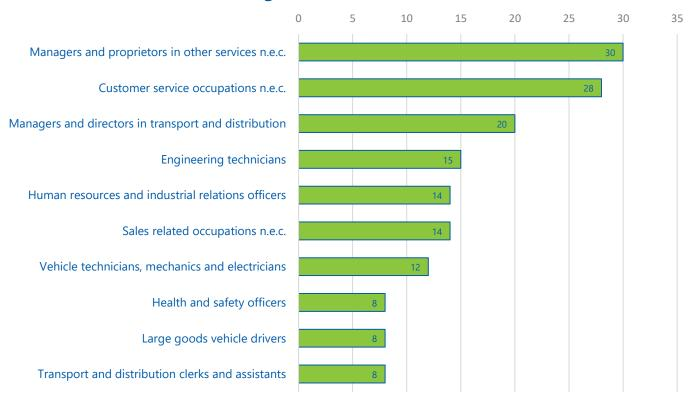


Source: Copyright © 2019 Burning Glass Technologies: Labour Insight

Occupation Title	Risk of Automation	Mean Advertised Salary	Mean Salary (UK- wide)
Large goods vehicle drivers	Medium Risk	£25,953	£28,071
Fork-lift truck drivers	High Risk	£21,875	£22,747
Van drivers	Medium Risk	£21,536	£20,164
Elementary storage occupations	Medium Risk	£21,218	£20,248
Engineering technicians	Low Risk	£40,292	£35,295
Other administrative occupations n.e.c.	High Risk	N/A	£17,453
Transport and distribution clerks and assistants	Low Risk	N/A	£24,997
Sales related occupations n.e.c.	Medium Risk	N/A	£20,301
Managers and proprietors in other services n.e.c.	Low Risk	N/A	£34,092
Marketing associate professionals	Low Risk	N/A	£32,012

The salary report uses data from real-time job postings. Salary figures are pro rata to reflect full-time, annual wage status.

Job Roles in Wholesale & Retail Trade; Repair of Motor Vehicles with the Highest Number of Advertised Vacancies



Source: Copyright © 2019 Burning Glass Technologies: Labour Insight

Occupation Title	Risk of Automation	Mean Advertised Salary	Mean Salary (UK- wide)
Managers and proprietors in other services			
n.e.c.	Low Risk	N/A	£34,092
Customer service occupations n.e.c.	Medium Risk	N/A	£17,029
Managers and directors in transport and distribution	Medium Risk	N/A	£43,095
Engineering technicians	Low Risk	N/A	£35,295
Human resources and industrial relations officers	Low Risk	N/A	£30,293
Sales related occupations n.e.c.	Medium Risk	N/A	£20,301
Vehicle technicians, mechanics and electricians	Medium Risk	N/A	£26,972
Health and safety officers	Low Risk	N/A	£35,289
Large goods vehicle drivers	Medium Risk	N/A	£28,071
Transport and distribution clerks and assistants	Low Risk	N/A	£24,997

The salary report uses data from real-time job postings. Salary figures are pro rata to reflect full-time, annual wage status

Job Roles in Professional, Scientific and Technical Activities with the Highest Number of Advertised Vacancies

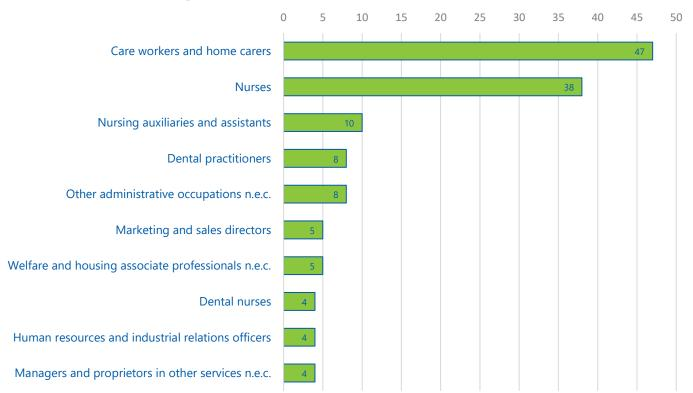


Source: Copyright © 2019 Burning Glass Technologies: Labour Insight

Occupation Title	Risk of Automation	Mean Advertised Salary	Mean Salary (UK- wide)
Solicitors	Low Risk	£42,655	£48,009
Customer service occupations n.e.c.	Medium Risk	N/A	£17,029
Programmers and software development professionals	Low Risk	N/A	£43,834
Veterinarians	Low Risk	N/A	£35,298
Chartered and certified accountants	High Risk	N/A	£38,369
Managers and proprietors in other services n.e.c.	Low Risk	N/A	£34,092
Legal associate professionals	Medium Risk	N/A	£30,097
Sales accounts and business development managers	Low Risk	N/A	£50,979
Sales related occupations n.e.c.	Medium Risk	N/A	£20,301
Engineering technicians	Low Risk	N/A	£35,295

The salary report uses data from real-time job postings. Salary figures are pro rata to reflect full-time, annual wage status.

Job Roles in Human Health & Social Work Activities with the Highest Number of Advertised Vacancies



Source: Copyright © 2019 Burning Glass Technologies: Labour Insight

Occupation Title	Risk of Automation	Mean Advertised Salary	Mean Salary (UK- wide)
Care workers and home carers	Medium Risk	£21,318	£13,944
Nurses	Low Risk	£38,488	£26,793
Nursing auxiliaries and assistants	Low Risk	N/A	£16,108
Dental practitioners	Low Risk	N/A	£46,734
Other administrative occupations n.e.c.	High Risk	N/A	£17,453
Marketing and sales directors	Low Risk	N/A	£89,317
Welfare and housing associate professionals	Low Risk	N/A	£19,405
n.e.c.			
Dental nurses	Medium Risk	N/A	£14,960
Human resources and industrial relations	Low Risk	N/A	£30,293
officers			
Managers and proprietors in other services	Low Risk	N/A	£34,092
n.e.c.			

The salary report uses data from real-time job postings. Salary figures are pro rata to reflect full-time, annual wage status.

Apprenticeship Job Roles with the Highest Number of Advertised Vacancies



Source: Copyright © 2019 Burning Glass Technologies: Labour Insight

Apprenticeship Employers with the Highest Number of Advertised Vacancies

